

	SERIES 10 2-WAY HOUSINGS								
Code	Part No.	Part No. Material		Port 2	Mfg. Loc.				
6T	7024260	Alum.	SAE 6	SAE 6	U.S.				
8T	7024280	Alum.	SAE 8	SAE 8	U.S.				
8TL	7026180	Alum.	SAE 8	SAE 8	U.S.*				
2B	7028220	Alum.	1/4" BSP	1/4" BSP	U.K.				
3B	7028230	Alum.	3/8" BSP	3/8" BSP	U.K.				
4B	7028240	Alum.	1/2" BSP	1/2" BSP	U.K.				
6TD	7151400	Ductile	SAE 6	SAE 6	U.S.				
8TD	7151410	Ductile	SAE 8	SAE 8	U.S.				
3BD	7151440	Ductile	3/8" BSP	3/8" BSP	U.K.				
6TS	7026260	Steel	SAE 6	SAE 6	U.S.				
8TS	7026280	Steel	SAE 8	SAE 8	U.S.				
3BS	7028530	Steel	3/8" BSP	3/8" BSP	U.K.				

^{*}Drilled and tapped for lock-down bracket

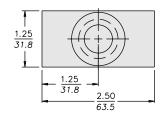
SERIES 10 2-WAY MR HOUSINGS							
Code Part No. Material Port 1 Port 2 Port 3 Mfg. Lo						Mfg. Loc.	
8T	7026180	Alum.	SAE 8	SAE 8	SAE 8	U.S.	

SERIES 10 2-WAY WITH OVERSIZED PORTS								
Code	Part No.	Material	Port 1	Port 2	Mfg. Loc.			
10T 12T	7029240 7024290	Alum. Alum.	SAE 10 SAE 12	SAE 10 SAE 12	U.S. U.S.			

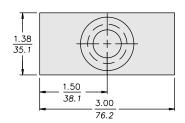


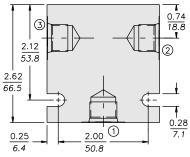
2-WAY THRU-PORTED

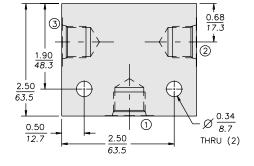
2-WAY THRU-PORTED OVERSIZED PORTS











7025680 Illustrated

7027080 Illustrated

SERIES 10 2-WAY THRU-PORTED HOUSINGS								
Code	Part No.	Material	Port 1	Port 2	Port 3	Mfg. Loc.		
6T	7025660	Alum.	SAE 6	SAE 6	SAE 6	U.S.		
8T	7025680	Alum.	SAE 8	SAE 8	SAE 8	U.S.		

SERIES 10 2-WAY THRU-PORTED WITH OVERSIZED PORTS								
Code	Part No.	Material	Port 1	Port 2	Port 3	Mfg. Loc.		
10T	7027080	Alum.	SAE 10	SAE 10	SAE 10	U.S.		

HYDRAFORCE STANDARD VALVE HOUSINGS								
MATERIAL OPERATING PRESSURE PORTS MFG. LOCA								
Aluminum, 6061 T6511, Clear Anodized	240 bar (3500 psi)	SAE	U.S.					
Aluminum, 6082 TF, Gold Tint	240 bar (3500 psi)	BSP	U.K.					
Ductile Iron,	350 bar (5000 psi)	SAE	U.S.					
Ductile Iron,	350 bar (5000 psi)	BSP	U.K.					
Steel, Low carbon	350 bar (5000 psi)	SAE	U.S.					
Steel, 220 M 07, Zinc Plated	350 bar (5000 psi)	BSP	U.K.					

2-WAY CROSS-OVER 3-WAY 2.08 52.8 31.8 1.43 36.3 1.25 31.8 INCH MILLIMETRE 1.35 34.3 0.74 18.8 1.36 34.5 2.12 53.8 1.47 $\frac{2.62}{66.5}$ 37.2 2.93 74.4 2.00 50.8 1 0.34 8.7 **SAE 8 Ported Housing Illustrated** THRU (2) 0.46 2.50

7070170 CRV Housing

63.5

SERIES 10 2-WAY CROSS-OVER HOUSINGS					
Code Part No. Material Port 1 Port 2 M				Mfg. Loc.	
10T	7070170	Alum.	SAE 10 (2)	SAE 10 (2)	U.S.

	SERIES 10 3-WAY HOUSINGS								
Code	Part No.	Material	Port 1	Port 2	Port 3	Mfg. Loc.			
6T	7024360	Alum.	SAE 6	SAE 6	SAE 6	U.S.			
8T	7024380	Alum.	SAE 8	SAE 8	SAE 8	U.S.			
8TL	7020980	Alum.	SAE 8	SAE 8	SAE 8	U.S.*			
2B	7028320	Alum.	1/4" BSP	1/4" BSP	1/4" BSP	U.K.			
3B	7028330	Alum.	3/8" BSP	3/8" BSP	3/8" BSP	U.K.			
6TD	7151500	Ductile	SAE 6	SAE 6	SAE 6	U.S.			
6TS	7026360	Steel	SAE 6	SAE 6	SAE 6	U.S.			

^{*}Drilled and tapped for lock-down bracket

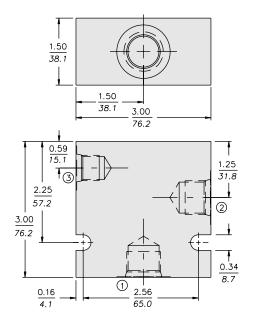


3-WAY MR

1.25 31.8 1/4-20 1.25 31.8 UNC 2B TAP x 0.315 DP. 2.50 63.5 0.74 18.8 1.36 INCH 34.5 MILLIMETRE 2.12 53.8 2.62 66.5 0.28 1 2.00 50.8 $\frac{0.25}{6.4}$ 7.1

7020980 - MR For Lock-Down Bracket Use

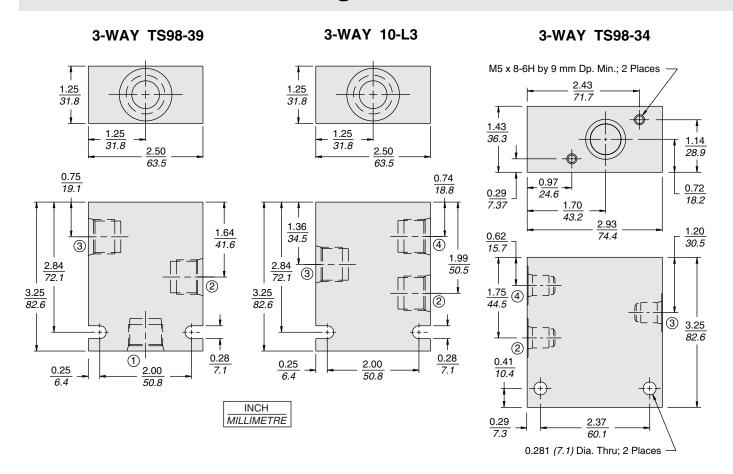
3-WAY SHORT



SAE 8 Ported Housing Illustrated

	SERIES 10 3-WAY MR HOUSINGS						
	Code	Part No.	Material	Port 1	Port 2	Port 3	Mfg. Loc.
ı	8T	7020980	Alum.	SAE 8	SAE 8	SAE 8	U.S.

SERIES 10 3-WAY SHORT HOUSINGS							
Code	Part No.	Material	Port 1	Port 2	Port 3	Mfg. Loc.	
8T	7026520	Alum.	SAE 8	SAE 8	SAE 6	U.S.	
10T	7026530	Alum.	SAE 10	SAE 10	SAE 6	U.S.	



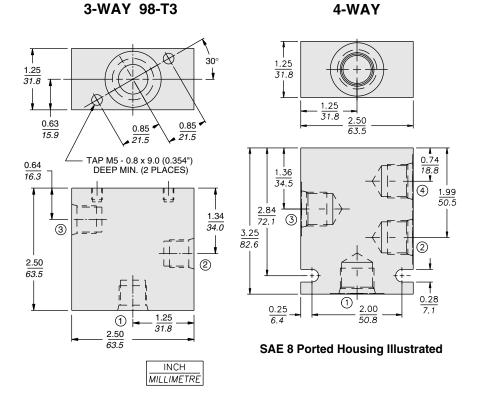
SERIES 10 3-WAY TS98-39 HOUSINGS							
Code	Part No.	Material	Port 1	Port 2	Port 3	Mfg. Loc.	
6T 8T	7021680 7021690	Alum. Alum.	SAE 6 SAE 8	SAE 6 SAE 8	SAE 6 SAE 8	U.S. U.S.	

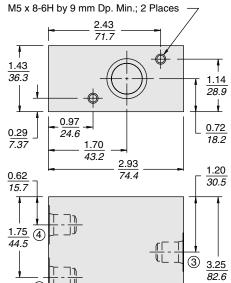
	SERIES 10 3-WAY 10-L3 HOUSINGS							
Code	Part No.	Material	Port 1	Port 2	Port 3	Mfg. Loc.		
6T	7025460	Alum.	SAE 6	SAE 6	SAE 6	U.S.		
8T	7025480	Alum.	SAE 8	SAE 8	SAE 8	U.S.		

SERIES 10 3-WAY TS98-T34 HOUSINGS									
Code Part No. Material Port 1 Port 2 Port 3 Mfg. Loc									
6T	7150120	Alum.	SAE 6	SAE 6	SAE 6	U.S.			



es to valve nousiligs





2.37

0.281 (7.1) Dia. Thru; 2 Places

2

0.41

10.4

0.29

7.3

4-WAY SV98-T40

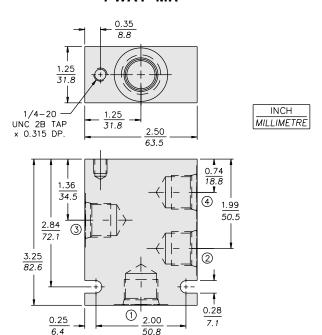
SERIES 10 3-WAY 98-T3 HOUSINGS									
Code	Code Part No. Material Port 1 Port 2 Port 3 Mfg. Loc.								
6T	4502500	Alum.	SAE 6	SAE 6	SAE 6	U.S.			

	SERIES 10 4-WAY HOUSINGS										
Code	Part No.	Material	Port 1	Port 2	Port 3	Port 4	Mfg. Loc.				
6T	7024460	Alum.	SAE 6	SAE 6	SAE 6	SAE 6	U.S.				
8T	7024480	Alum.	SAE 8	SAE 8	SAE 8	SAE 8	U.S.				
8TL	7023380	Alum.	SAE 8	SAE 8	SAE 8	SAE 8	U.S.*				
2B	7028420	Alum.	1/4" BSP	1/4" BSP	1/4" BSP	1/4" BSP	U.K.				
3B	7028430	Alum.	3/8" BSP	3/8" BSP	3/8" BSP	3/8" BSP	U.K.				
6TD	7151700	Ductile	SAE 6	SAE 6	SAE 6	SAE 6	U.S.				
6TS	7026460	Steel	SAE 6	SAE 6	SAE 6	SAE 6	U.S.				

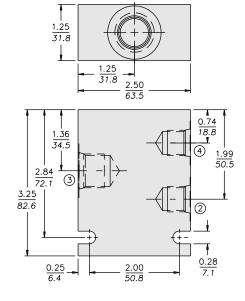
^{*}Drilled and tapped for lock-down bracket

	S	ERIES 10	4-WAY	SV98-T40	HOUSING	S	
Code	Part No.	Material	Port 1	Port 2	Port 3	Port 4	Mfg. Loc.
6T	7150020	Alum.	SAE 6	SAE 6	SAE 6	SAE 6	U.S.

4-WAY MR



4-WAY 3-PORTED



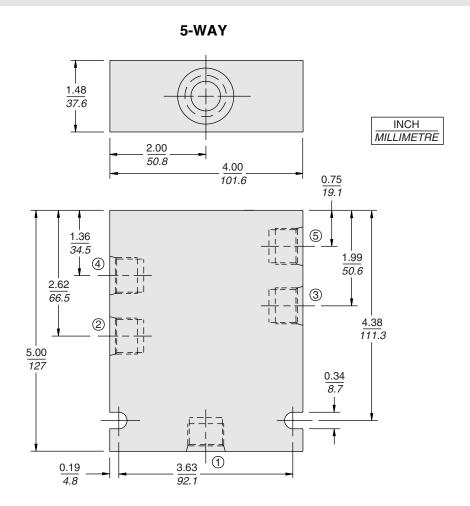
SAE 8 Ported Housing Illustrated

7023380 - MR For Lock-Down Bracket Use

SERIES 10 4-WAY MR HOUSINGS									
Code	Code Part No. Material Port 1 Port 2 Port 3 Port 4 Mfg. Lo								
8T	7023380	Alum.	SAE 8	SAE 8	SAE 8	SAE 8	U.S.		

	SERIES 10 4-WAY 3-PORTED SPECIAL HOUSINGS									
Code	Part No.	Material	Port 1	Port 2	Port 3	Port 4	Mfg. Loc.			
6T	7027000	Alum.	_	SAE 6	SAE 6	SAE 6	U.S.			
8D	7024980	Alum.	_	SAE 6	SAE 8	SAE 6	U.S.			
5B	7028540	Alum.	_	3/8" BSP	1/2" BSP	3/8" BSP	U.K.			





		S	ERIES 10	5-WAY	HOUSING	S		
Code	Code Part No. Material Port 1				Port 3	Port 4	Port 5	Mfg. Loc.
6T	7022820	Alum.	SAE 6	SAE 6	SAE 6	SAE 6	SAE 6	U.S.
6T	7022830	Alum.	SAE 8	SAE8	SAE 8	SAE 8	SAE 8	U.S.